



Corporate Presentation
February 2021

Disclaimer

The material in this presentation contains certain forecasts and forward-looking information, including regarding possible or assumed future performance or potential growth of Silver Mines Limited ("SVL"). Such information is not a guarantee of future performance and involves unknown risks and uncertainties, as well as other factors, many of which are beyond the control of SVL. Actual results and developments may differ materially from those expressed or implied by these forward-looking statements depending on a variety of factors.

No representation or warranty, expressed or implied, is made or given by or on behalf of SVL, any of SVL's directors, or any other person as to the accuracy or completeness or fairness of the information or opinions contained in this presentation and no responsibility or liability is accepted by any of them for such information or opinions or for any errors, omissions, misstatements, negligent or otherwise, or for any communication written or otherwise, contained or referred to in this presentation.

Accordingly, neither SVL nor any of the SVL directors, officers, employees, advisers, associated persons or subsidiary undertakings shall be liable for any direct, indirect or consequential loss or damage suffered by any person as a result of relying upon the statement or as a result of any admission in, or any document supplied with, this presentation or by any future communications in connection with such documents and any such liabilities are expressly disclaimed.

Nothing in this material should be construed as either an offer to sell or a solicitation of an offer to buy or sell securities.



Silver Mines Limited Introduction

BOWDENS SILVER A MAJOR ASSET FOR DEVELOPMENT

Feasibility complete for 2.0 Mtpa development.

Submitted for Development Approval.

One of the largest undeveloped silver deposits globally.

Major Exploration Targets at Bowdens and surrounds:

Confirmed significant high-grade extensions to mineralisation close to mine.

<u>Discovered</u> new base-metal massive sulphide including gold.

<u>Discovered</u> porphyritic felsic intrusion under the current resource.

Commenced 10,000 metre drilling program.

TUENA GOLD PROJECT

Exciting new gold project, initial drilling (4,000 metres) complete, results pending.

Substantial land package adjoining and south of McPhillamys Gold Project (Regis Resources).

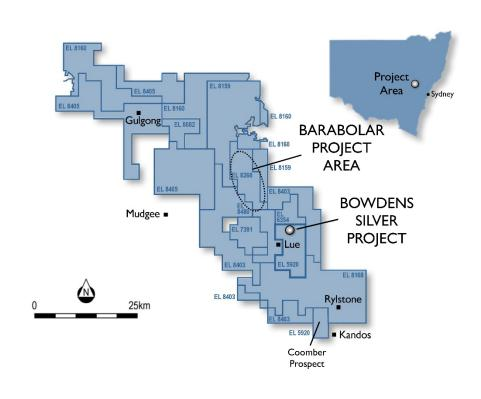
Silver Mines Limited Snapshot

Capital Structure	ASX:SVL				
Shares on Issue	n Issue 1,178.3m ¹ (
Current Share Price	Current Share Price A\$0.275		111.8		
Undiluted Market Capitalisation	A\$324.0m	Aug 2021 @ \$0.10	4.65n		
Cash (end December 2020)	A\$33.6m ¹	3 year milestone @ \$0.20	5.0m		
<u>Directors</u>		Institutional Shareholders			
Keith Perrett, Chairman		Sprott	Konwave		
Anthony McClure, Managing Director		Regal	Brick Lane		
Peter Langworthy, Non Executive Director					
Jonathan Battershill, Non Executive Director					
<u>Assets</u>					
Bowdens Silver Mineral	wdens Silver Mineral Resources		275 Moz Silver Equivalent		
Ore Reserve		66 Moz Silver	er 97 Moz Silver Equivalent		
Major Exploration Package Central New South Bowdens Silver Extensions and the Barabolar Tuena Gold Project – exciting new gold explo	Project,	High order targets include precious metals Gold, Intrusion Related Porphyry.	lls epithermal, base metal VMS, Orogenic		

^{1.} Including a \$30m (before costs) placement as announced 15th February 2021.



Quality Jurisdiction - New South Wales, Australia



- New South Wales, Australia a quality jurisdiction.
- Major minerals projects in the state include;
 - Cadia/Ridgeway, Newcrest (650,000oz Au, 65,000t Cu pa).
 - Cowal, Evolution (260,000oz Au pa).
 - Northparkes, CMOC (60,000t Cu, 50,000oz Au pa).
 - Plus coal mining exports (170 million tonnes pa).



Bowdens Silver - A Major Asset

- 100% owned.
- Mineral Resource 275 Moz silver Eq (163 Moz silver).
- The largest undeveloped silver deposits in Australia and one of the largest in the world.
- Feasibility Study complete.
- Development Application and Environmental Impact Statement (EIS) submitted.
- Primary aspects of EIS show very positive outcomes across the board.
- Public exhibition period closed in July 2020, outstanding support locally.
- Clear pathway to development approval.
- Quality projects with strong employment outcomes are required post COVID-19.



Bowdens Silver Timeline

September 2017

Mineral Resource Complete (275 Moz Ag Eq)




May 2018

Ore Reserve Complete (97 Moz Ag Eg)



June 2018

Feasibility Study Complete



May 2020

6385000mN

Pit Outline

EIS Complete **DA Submission**



769000mE

2020/21

Mineralisation

Sydney Basin sediments Gumarooka intrusion

Ordovician basement shales

Welded tuff

Crystal tuff Crystal lithic tuff Laminated tuff Rhyolite volcanic breccia Flow banded rhyolite Fine ash fall tuff Lithic tuff

Approval Processes & Optimisation



Bowdens Silver Feasibility Study - Sensitivities

	2018 Ups	ide Case ²	2018 Bas	se Case ¹
Physical Metrics	Unit	Value	Unit	Value
Production Life	Years	16.5	Years	16.5
Ore Mined	Mt	29.9	Mt	29.9
Waste Mined	Mt	48.2	Mt	48.2
W:O Strip Ratio	X	1.6	x	1.6
Ag Recovered in Concentrate	Moz	52.91	Moz	52.91
Zn Recovered in Concentrate	kt	108.0	kt	108.0
Pb Recovered in Concentrate	kt	79.3	kt	79.3
Financial Metrics	AUD M	USD M	AUD M	USD M
Revenue	2,162.0	1,621.5	1,899.5	1,424.7
Operating Expenses	1,353.9	1015.5	1,340.8	1,005.6
Operating Margin	808.0	606.0	558.7	419.0
Capital Costs	AUD M	USD M	AUD M	USD M
Initial	248.0	186.0	246.0	184.5
LOM Sustaining	68.3	51.2	53.9	40.4
Unit Costs (Silver Basis)	AUD/ounce	USD/ounce	AUD/ounce	USD/ounce
C1 Costs	15.52	11.64	15.47	11.60
All in Sustaining Cost (AISC)	17.53	13.15	17.25	12.94

Bowdens Silver Feasibility Study - Sensitivities (cont.)

	2018 Upside Case A\$m ²	2018 Upside Case US\$m ²	2018 Base Case A\$m ¹	2018 Base Case US\$m ¹
Revenue (LOM)	2162.0	1621.5	1899.5	1424.6
EBITDA (Average first 3 years)	116.5	87.4	88.7	66.5
NPV ₅ (Pre Tax)	317.5	237.9	143.9	107.9
IRR	32.8%	32.8%	20.8%	20.8%
NPV ₅ (Post Tax)	192.2	144.1	70.6	52.9
IRR	24.1%	24.1%	14.6%	14.6%


^{1. 2018} Feasibility Study Base Case: Silver prices assumed were LOM averages US\$20.90 /oz, a zinc price of US\$1.25 /lb and a lead price of US\$1.00 /lb.

^{2. 2018} Feasibility Study Upside Case: Silver prices assumed were LOM averages U\$\$25.00 /oz, a zinc price of U\$\$1.25 /lb and a lead price of U\$\$1.00 /lb. For further information refer to ASX release of 14th June 2018.



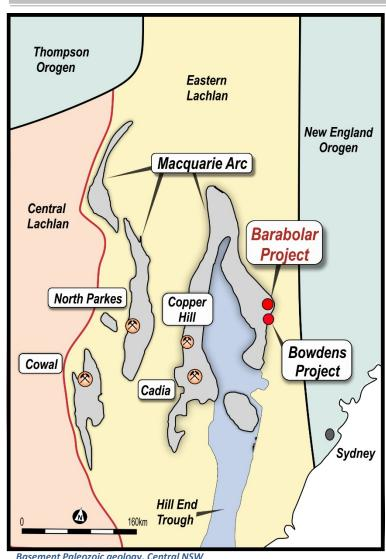
Bowdens Silver Exploration

A Major Silver System





Regional Geology



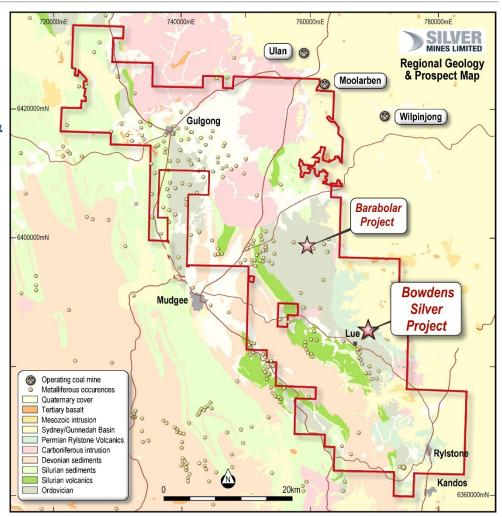
- The Ordovician Macquarie Arc/Lachlan Fold **Belt of Eastern Australia contains preserved** porphyry volcanic arc environments.
- Macquarie Arc of NSW contains world-class;
 - Cadia/Ridgeway,
 - Cowal,
 - Northparkes and others.
- The Bowdens portfolio demonstrates that the eastern limb of the Macquarie Arc has the potential for significant mineral systems.
- **Substantial work by UNSW.**



Basement Paleozoic geology, Central NSW

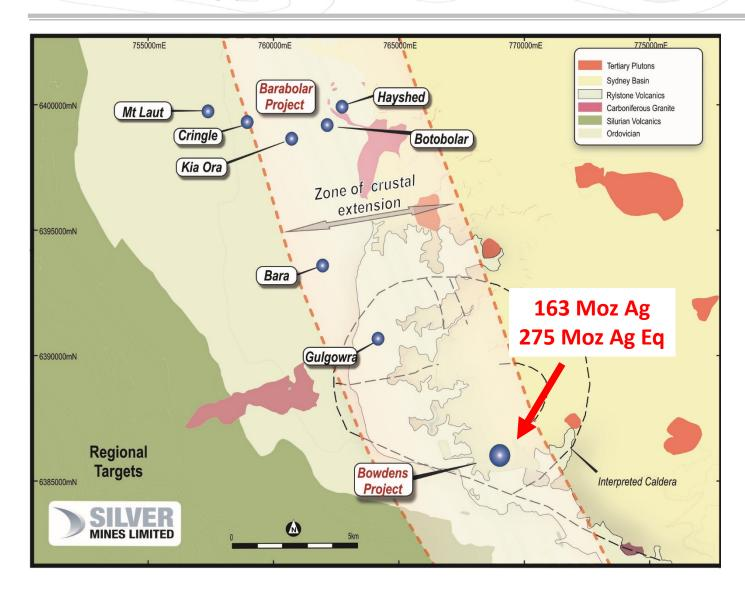
Regional Geology

- Extensive tenement holding (2007 km² = 496,000 acres) controlled by Silver Mines.
- Northeast corner of Lachlan Fold Belt & Macquarie Arc.
- Wide range of prospective deposit types over different time periods (Ordovician, Siluro-Devonian, Carboniferous and Permian).
- Mineral deposit styles/potential include:
 - Cadia/Ridgeway style Porphyry (Cu-Au-Mo).
 - o Epithermal (Au-Ag).
 - McPhillamy's style Shear hosted gold with base-metal association.
 - Woodlawn style Volcanogenic Massive Sulphide (VMS).
 - Bowdens Style epithermal (Ag-Zn-Pb).





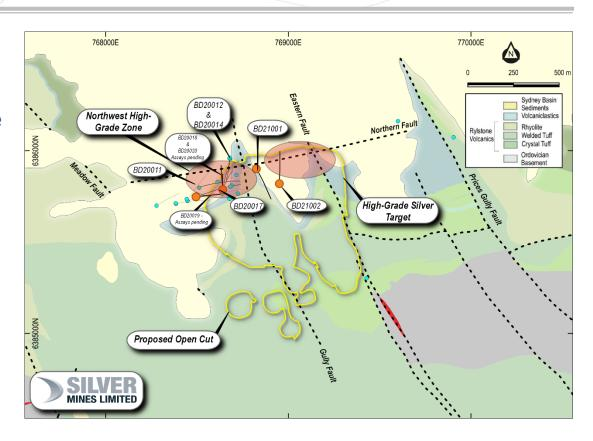
Site Geology





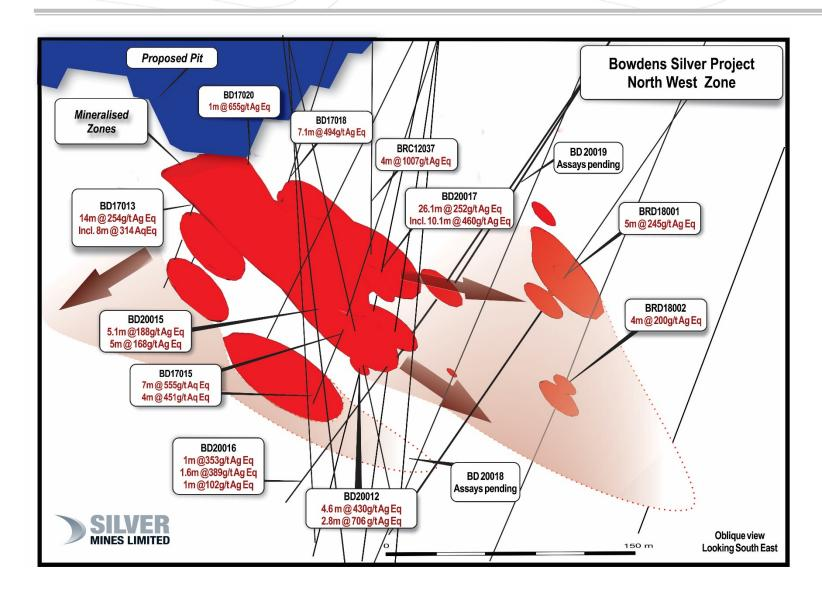
Bowdens Silver Extensions

- First target is Northwest Zone that contains high-grade silver with zones up to 15 metres thick, 200 metres wide and 250 metres down plunge.
- Open in several directions.
- Also to target buried porphyry source and structural control in the NW target corridor.
- 10,000 metres drilling underway.
- Two diamond drilling rigs on site.





Bowdens Silver Extensions



Barabolar Project

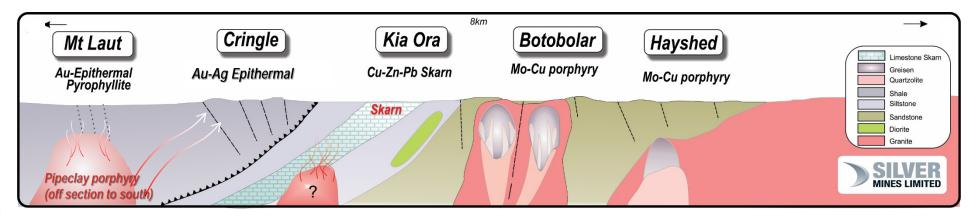
Unlocking a Major Mineralised System



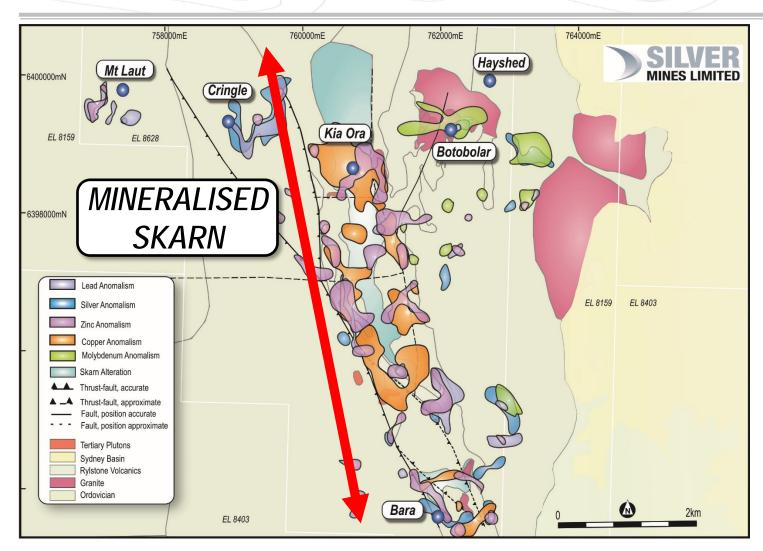


Unlocking a Major Mineralised System

- Barabolar Project area located 10 kilometres northwest of Bowdens.
- 9000 x 2000 metre corridor of base-metal and precious metal soil anomalies.
- Mineralised skarn mapped over 5000 by 800 metres.
- Porphyry system type alteration assemblages.
- Several high order prospects:
 - Cringle Au-Ag epithermal.
 - Kia Ora Skarn (and proximal porphyry): Cu-Ag-Zn-Au.
 - Botobolar / Hayshed: abundant coarse molybdenite in associated felsic porphyry.



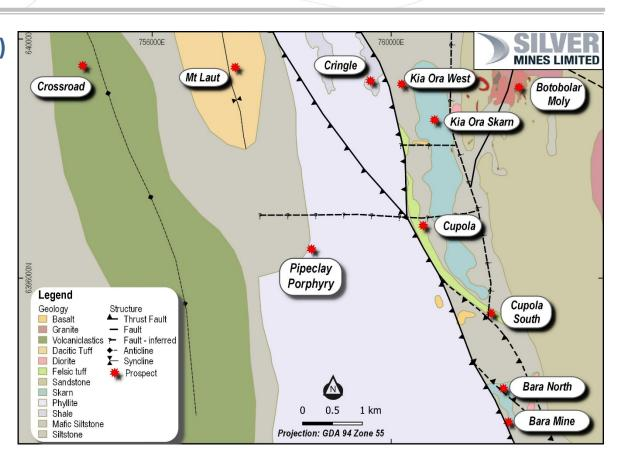
Unlocking a Major Mineralised System





Geophysics and Drilling


- Induced Polarisation (IP)
 program (~30 line kms)
 completed.
- Substantial gravity survey completed with interpretation being finalised.
- Drilling program first half 2021 (subject to approvals).





Tuena Gold Project

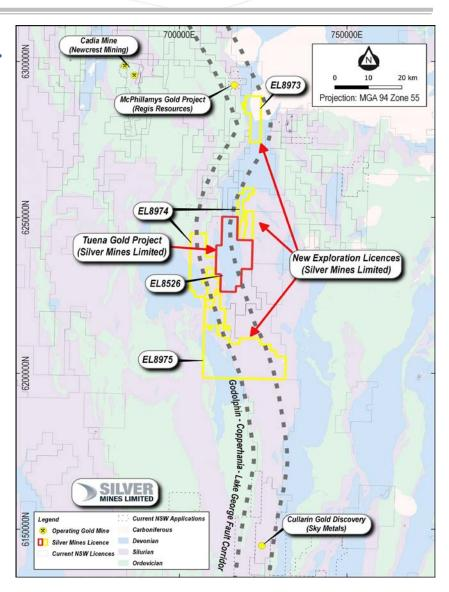
Unlocking a New Mineralised System





Tuena Gold Project

- Located south of Blayney in New South Wales.
- Historic goldfield with minimal exploration work in the modern era.
- Clear geological analogies to the McPhillamys Gold Project (2.0 Moz gold).
- Mineral system and old gold workings extend over at least 6 kilometres of strike.
- Airborne magnetics and radiometrics survey completed.
- Tenement position expanded with 747 km² of exploration licenses, all granted, all 100%.
- 4,000m RC drilling program complete, final results pending.
- Initial results include 4.0 metres @ 6.88 g/t gold from 98 metres in TRC20010



Looking Forward

- Strong Market for Precious Metals.
- Bowden Silver Development Application submitted with a clear pathway approvals.
- Bowdens high-grade targets being addressed in expanded 10,000 metre drilling program
 - Drill results continuing through first half 2021.
 - o High-grade results adjoining and below current Mineral Resource area.
 - 275 Moz silver Eq system open to north, east and at depth.
- Tuena Gold Project is an exciting new gold exploration play.
 - Substantial old gold workings and anomalism with no modern drilling.
 - Located south of 2.0 Moz gold McPhillamys (Regis Resources).
 - o Initial 4,000 metres drilling program complete, final results pending.







Appendices





Appendix 1 – Bowdens Silver Resource (as at September 2017)

30 g/t Ag Eq Cut	Tonnes (Mt)	Silver Eq. (g/t)	Silver (g/t)	Zinc (%)	Lead (%)	Million Ounces Silver	Million Ounces Silver Eq.
Measured	76	72	45	0.37	0.25	111	175
Indicated	29	59	31	0.38	0.25	29	55
Measured & Indicated	105	68	41	0.37	0.25	140	230
Inferred	23	60	31	0.40	0.28	23	45
Total	128	67	40	0.38	0.26	163	275

The Bowdens Mineral Resource Estimate has been compiled by H&S Consultants Pty Ltd using Multiple Indicator Kriging and the reporting is compliant with the 2012 JORC Code and Guidelines. For full disclosures refer to the Silver Mines Limited announcement of 19 September 2017.

- Bowdens' silver equivalent: Ag Eq (g/t) = Ag (g/t) + 33.48*Pb (%) + 49.61*Zn (%) calculated from prices of US\$20/oz silver, US\$1.50/lb zinc, US\$1.00/lb lead and metallurgical recoveries of 85% silver, 82% zinc and 83% lead estimated from test work commissioned by Silver Mines Limited.
- 2. Bowdens Silver Mineral Resource Estimate is reported to a 30g/t Ag Eq cut off and extends from surface and is trimmed to 300 metres RL which is approximately 320 metres below surface representing a potential volume for open-pit optimisation models.
- 3. In the Company's opinion, the silver, zinc and lead included in the metal equivalent calculations have a reasonable potential to be recovered and sold.
- 4. Variability of summation may occur due to rounding.

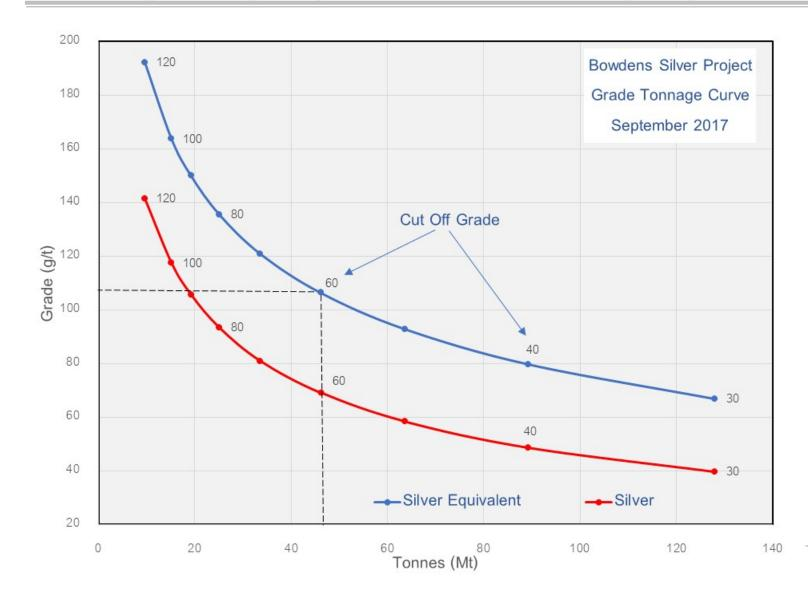


Appendix 2 - Bowdens Silver Resource (as at September 2017)

Cut off g/t Ag Eq	Tonnes (Mt)	Silver Eq. (g/t)	Silver (g/t)	Zinc (%)	Lead (%)	Million Ounces Silver	Million Ounces Silver Eq.
0	397.2	30.7	17.6	0.18	0.12	225	392
10	261.7	43.7	25.2	0.26	0.17	212	368
20	185.2	54.6	31.7	0.32	0.21	189	325
30	127.9	66.8	39.6	0.38	0.26	163	275
40	89.2	79.7	48.6	0.43	0.29	139	229
50	63.6	92.8	58.4	0.47	0.33	119	190
60	46.1	106.3	69.1	0.51	0.36	102	158
70	33.7	120.8	80.9	0.54	0.39	87	131
80	25.1	135.5	93.4	0.57	0.42	75	109
90	19.2	149.9	105.6	0.59	0.45	65	93
100	15.1	163.7	117.5	0.62	0.47	57	80
120	9.6	192.3	141.4	0.67	0.53	44	59



Bowdens Silver Resource





Appendix 3 – Bowdens Silver Ore Reserve (as at May 2018)

	Tonnes (Mt)	Silver Eq. (g/t)	Silver (g/t)	Zinc (%)	Lead (%)	Silver Eq. Million Ounces	Silver Million Ounces	Zinc Kilo- tonnes	Lead Kilo- tonnes
Proved	28.6	102.2	69.75	0.44	0.32	93.85	64.05	125.11	91.43
Probable	1.3	84.4	53.15	0.43	0.29	3.60	2.27	5.74	3.91
Total	29.9	101.4	69.01	0.44	0.32	97.45	66.32	130.84	95.33

The Bowdens Reserve has been compiled by AMC Consultants Pty Ltd and is based on the September 2017 Mineral Resource Estimate generated for Silver Mines by H & S Consultants Pty Ltd (see ASX announcement 19 September 2017). For full disclosures refer to the Silver Mines Limited announcement of 30 May 2018.

- 1. Calculations have been rounded to the nearest 100,000 t, 0.1 g/t silver and 0.01% zinc and lead grades respectively. The Ore Reserve is reported by economic cut-off grade with appropriate consideration of modifying factors including costs, geotechnical considerations, mining and process recoveries and metal pricing.
- 2. Bowdens' silver equivalent: Ag Eq (g/t) = Ag (g/t) + 33.48*Pb (%) + 49.61*Zn (%) calculated from prices of US\$20/oz silver, US\$1.50/lb zinc, US\$1.00/lb lead and metallurgical recoveries of 85% silver, 82% zinc and 83% lead estimated from test work commissioned by Silver Mines Limited.



Competent Persons Statements

Ore Reserve

The information in this report that relates to Ore Reserves within the Bowdens Silver Project is based on information compiled or reviewed by Mr Adrian Jones of AMC Consultants Pty Ltd who is a consultant to the Company. Mr Jones is a member of the Member of the Australasian Institute of Mining and Metallurgy and has sufficient experience that is relevant to the style of mineralisation and type of deposit under consideration, and to the activity being undertaken, to qualify as a Competent Person as defined in the 2012 edition of the 'Australasian Code for Reporting of Exploration Results, Mineral Resources and Ore Reserves' (JORC code). Mr Jones consents to the inclusion in this report of the matters based on the information in the form and context in which it appears.

Mr Jones visited the Bowdens mine site during April 2017 to review the operations, consider the conditions of the site, and assess the data collection methods and techniques used by site personnel.

The Ore Reserve has been prepared by Mr Adrian Jones, AMC Consultants Pty Ltd, after peer review of the mining section of the Feasibility Study. Other experts relied upon include H & S Consultants Pty Ltd, GR Engineering Services Limited, ATC Williams Pty Limited. and Jacobs Australia Pty Limited, for Mineral Resources, Metallurgy & Process Design and Tailing Storage Facility design. Work on environmental, marketing and logistics and the financial modelling were undertaken by other consultants on behalf of the Company and certified by representatives of Silver Mines.

Mineral Resources

The information in this report that relates to Mineral Resources is based on work compiled by Mr Arnold van der Heyden who is a Director of H & S Consultants Pty Ltd. Mr van der Heyden is a Member and Chartered Professional (Geology) of the Australian Institute of Mining and Metallurgy and has sufficient experience that is relevant to the style of mineralisation and type of deposit under consideration, and to the activity being undertaken, to qualify as a Competent Person as defined in the 2012 edition of the 'Australasian Code for Reporting of Exploration Results, Mineral Resources and Ore Reserves' (JORC code). Mr van der Heyden consents to the inclusion in this report of the matters based on the information in the form and context in which it appears.

Exploration and Drill Results

The information in this report that relates to mineral exploration drill results from the Bowdens Silver Project and Tuena Gold Project is based on information compiled or reviewed by Dr Darren Holden who is an advisor to the company. Dr Holden is a member of the Australasian Institute of Mining and Metallurgy and has sufficient experience that is relevant to the style of mineralisation and type of deposit under consideration, and to the activity being undertaken, to qualify as a Competent Person as defined in the 2012 edition of the 'Australasian Code for Reporting of Exploration Results, Mineral Resources and Ore Reserves' (JORC code). Dr Holden consents to the inclusion in this report of the matters based on the information in the form and context in which it appears.