



Corporate Presentation

Europe

June 2023

Disclaimer

The material in this presentation contains certain forecasts and forward-looking information, including regarding possible or assumed future performance or potential growth of Silver Mines Limited ("SVL"). Such information is not a guarantee of future performance and involves unknown risks and uncertainties, as well as other factors, many of which are beyond the control of SVL. Actual results and developments may differ materially from those expressed or implied by these forward-looking statements depending on a variety of factors.

No representation or warranty, expressed or implied, is made or given by or on behalf of SVL, any of SVL's directors, or any other person as to the accuracy or completeness or fairness of the information or opinions contained in this presentation and no responsibility or liability is accepted by any of them for such information or opinions or for any errors, omissions, misstatements, negligent or otherwise, or for any communication written or otherwise, contained or referred to in this presentation.

Accordingly, neither SVL nor any of the SVL directors, officers, employees, advisers, associated persons or subsidiary undertakings shall be liable for any direct, indirect or consequential loss or damage suffered by any person as a result of relying upon the statement or as a result of any admission in, or any document supplied with, this presentation or by any future communications in connection with such documents and any such liabilities are expressly disclaimed.

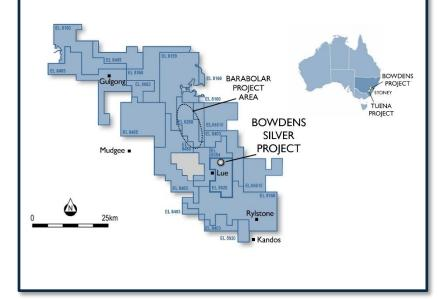
Nothing in this material should be construed as either an offer to sell or a solicitation of an offer to buy or sell securities.



Silver Mines Limited: Introduction

Key Assets

- ✓ The Bowdens Silver Project is located in central New South Wales, Australia.
- ✓ The consolidated project is 100% held and the area comprises 2,115km²
 (521,000 acres) of titles covering approximately 80km of strike of the highly mineralised Rylstone Volcanics.
- ✓ The Bowdens Silver Project is the largest undeveloped silver deposit in Australia with substantial resources and a considerable body of high quality technical work completed.
- ✓ The Project has recently received mine development approvals.
- ✓ Initial production 6Moz silver per annum with significant growth potential.



Capital Structure (ASX	: SVL)	
	AUD	USD
Shares on Issue (m)	1,404.3	1,404.3
Share Price (\$)	0.18	0.12
Undiluted Market Capitalisation (\$m)	252.8	168.6
Cash & Other (\$m, as at end March 2023)	21.2	14.4
Enterprise Value (\$m)	231.6	154.2
Options		
ESOP @ A\$0.30 Dec 2024	9.0m	
ESOP @ A\$0.30 Mar 2026	2.5m	
ESOP @ A\$0.50 Mar 2028	2.5m	
3 Year Milestone @ A\$0.20	5.0m	

Directors							
Keith Perrett	Non-Executive Chairman						
Anthony McClure	Managing Director						
Jonathan Battershill	Non-Executive Director						
Kristen Podagiel	Non-Executive Director						



Silver Mines Limited: Progress

Highlights

- ✓ Final State Government mine development approvals received in April 2023.
- ✓ Initial production 6Moz silver per annum plus zinc, lead and gold as by-products from an open-pit development.
- ✓ Recent upgrade to the Mineral Resource now standing at 396 Moz AgE and growing.
- ✓ Optimisation program advanced and is expected to deliver a substantial upgrade to mine economics.
- ✓ Definitive Feasibility Study to be complete early calendar 2024.
- ✓ Development targeted second half calendar 2024.
- ✓ Continued outstanding drilling results. The vast Bowdens Silver mineralised system remains open.
- ✓ Southern Gold Zone recently discovered.
- ✓ Two diamond drilling rigs continue onsite.

✓ Well positioned for continued momentum in a positive silver price environment.





Bowdens Silver Project: Overview

Highlights

- ✓ The largest silver development project in Australia with a current JORC-compliant Mineral Resource base of 396Moz¹ silver equivalent.
- √ 100% owned asset located in a low sovereign risk jurisdiction for mining development with ready access to existing infrastructure.
- ✓ Bowdens well-advanced, with development targeted to commence in 2024.
- ✓ Feasibility Study completed and optimisation program advanced.
- √ State development approval received April 2023.
- ✓ Low initial capital requirement of A\$246m/US\$185m to develop a 2Mtpa project, producing an average of 6Moz Ag over the first 3 years of production at an average cash cost of US\$9.15/oz, underpinning strong EBITDA and cash flow.
- ✓ Considerable exploration potential at the Bowdens Silver Project with further drilling continuing.
- ✓ Confirmed significant high-grade extensions to mineralisation close to mine including Southern Gold Zone.
- 1. Refer to Appendices 1 & 2.

September 2017 Open-Cut Mineral Resource completed (275 Moz AgE) May 2018 Ore Reserve completed (97 Moz AgE) June 2018 Feasibility Study completed May 2020 EIS completed, Development Application Submission March 2023 Mineral Resource upgrade (396 Moz AgE)¹ April 2023 State Government mine development approvals received

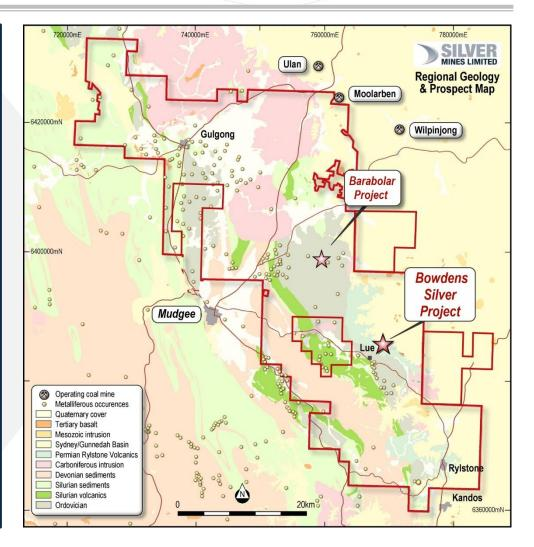
Reserves and Resources(1 & 2)

Tonnes Grade						Contained Metal				
	Mt	Ag g/t	Zn %	Pb %	AgE g/t	Ag <i>Moz</i>	Zn <i>kt</i>	Pb <i>kt</i>	Au <i>koz</i>	AgE <i>Moz</i>
Ore Reserve	30	69	0.44	0.32	101	66	131	95	-	97
Mineral Resource	200	29	0.37	0.26	62	189	486	333	190	396



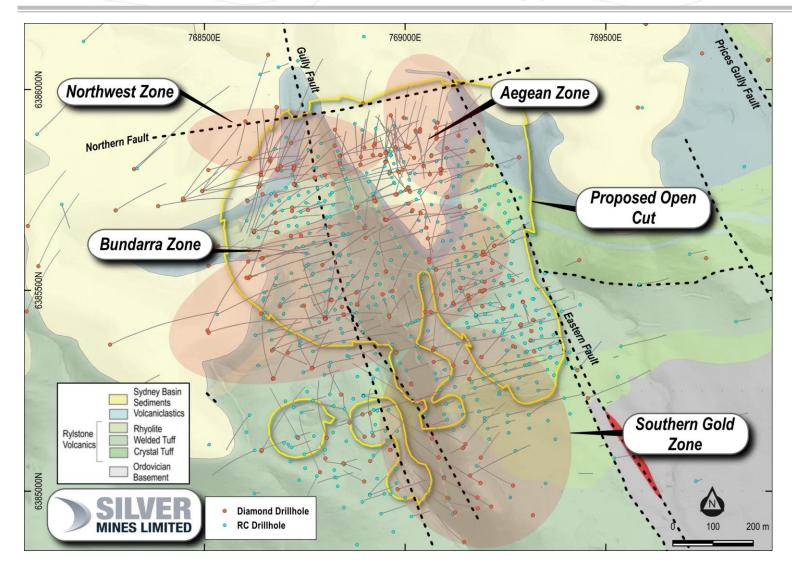
Bowdens Silver Project: Regional Geology

- Extensive tenement holding (2,115 km² = 521,000 acres) 100% controlled by Silver Mines.
- Wide range of prospective deposit types over different time periods (Ordovician, Siluro-Devonian, Carboniferous and Permian).
- Mid-Carboniferous Rylstone Volcanics (~325Ma)
 consisting of rhyolitic to dacitic pyroclastics, epiclastics
 and lavas with recently defined porphyritic intrusion
 within the deposit.
- Overlain by the Permo-Triassic Sydney Basin sediments (< 270 Ma).
- The Bowdens deposit is a low to intermediate sulphidation, carbonate silver-base metal-gold epithermal system.
- Vein types include breccia, stringer, dissemination, banded and colloform textured veins.
- Mineralisation age is ~321 Ma.
- March 2023 Mineral Resource increased by 56% in total tonnes and 44% total silver equivalent ounces (compared to 2017 Mineral Resource).





Bowdens Silver: Mine Geology





Bowdens Silver

Mine Development





Bowdens Silver Project: Study Work

	Unit	Feasibility Upside Case ²		Feasibility	Base Case ¹	
Physical Metrics						
Production Life	Years	16	5.5	16.5		
Ore Mined	Mt	29	9.9	29.9		
Waste Mined	Mt	48	3.2	48	48.2	
W:O Strip Ratio	X	1.	60	1.	60	
Ag Recovered in Concentrate	Moz	52	.91	52.91		
Zn Recovered in Concentrate	kt	108.0		108.0		
Pb Recovered in Concentrate	kt	79	9.3	79.3		
Financial Metrics		AUD	USD	AUD	USD	
Revenue	\$m	2,162.0	1,621.5	1,899.5	1,424.7	
Operating Expenses	\$m	1,353.9	1015.5	1,340.8	1,005.6	
Operating Margin	\$m	808.0	606.0	558.7	419.0	
Capital Costs		AUD	USD	AUD	USD	
Initial	\$m	246.0	184.5	246.0	184.5	
LOM Sustaining	\$m	53.9	40.4	53.9	40.4	
Unit Costs (Silver Basis)		AUD	USD	AUD	USD	
C1 Costs	\$/oz	15.52	11.64	15.47	11.60	
All in Sustaining Cost (AISC)	\$/oz	17.53	13.15	17.25	12.94	

¹ 2018 Feasibility Study Base Case: Silver prices assumed were LOM averages US\$20.90 /oz, a zinc price of US\$1.25 /lb and a lead price of US\$1.00 /lb.



² 2018 Feasibility Study Upside Case: Silver prices assumed were LOM averages US\$25.00 /oz, a zinc price of US\$1.25 /lb and a lead price of US\$1.00 /lb. For further information refer to ASX release of 14th June 2018.

Bowdens Silver Project: Optimisation Program

Current Optimisation Program

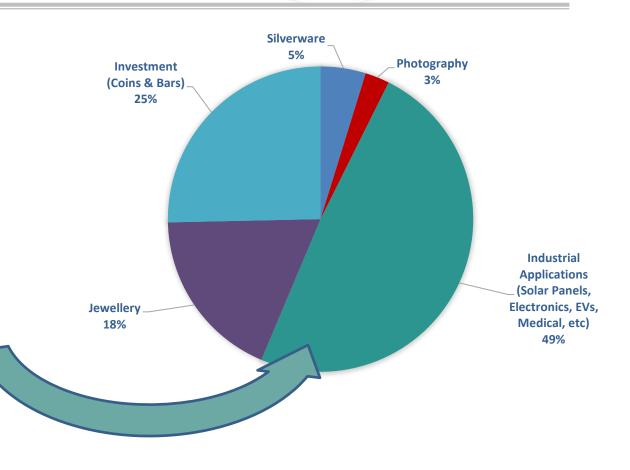
- ✓ An additional 50,000 metres of drilling in and around the pit completed since the Feasibility was completed.
- ✓ Mineral Resource upgrade completed in March 2023 added a further 120Moz AgE.
- ✓ Mine design will see tonnages increase in updated Ore Reserve.
- ✓ LOM strip ratio is likely to decrease from 1.6 : 1.
- ✓ Metallurgical program will likely see recoveries increase substantially.
- ✓ Feasibility Study optimisation program targeted for completion early-2024.
- ✓ Development targeted for second half calendar 2024.





Silver Demand

- Substantial demand for silver in a growing market.
- Used in most electronics, for water purification, robotics, industrial automation, aerospace, pharmaceuticals, and biosciences.
- Solar power, 5G electronics and EVs investment agendas are a major driver going forward.
- Antibacterial, antiviral and antifungal properties.
- Physical silver demand is approximately 1,200 million ounces per year.
- Recent study from School of Photovoltaic and Renewable Energy Engineering, UNSW, Australia...
 - Photovoltaic industry will consume 20% of silver supply by 2027;
 - By 2050, 85-98% of current global reserves will be consumed by photovoltaic technologies.





High Tech Metals

Bowdens Silver falls under the New South Wales Government's *Critical Minerals and High-Tech Metals Strategy*


- "Establishing NSW as a world leader for investment in sustainable mining is a key priority for the NSW Government."
- "...identify critical minerals as an emerging sector and represents a new future for the NSW mining sector
- State mining royalties from mining are significant (FY2023 = \$6.0 billion) and are budgeted to decrease to \$2.8 billion in FY2026. NSW mining royalties are mostly coal.





Bowdens Silver Exploration

A Major Silver System

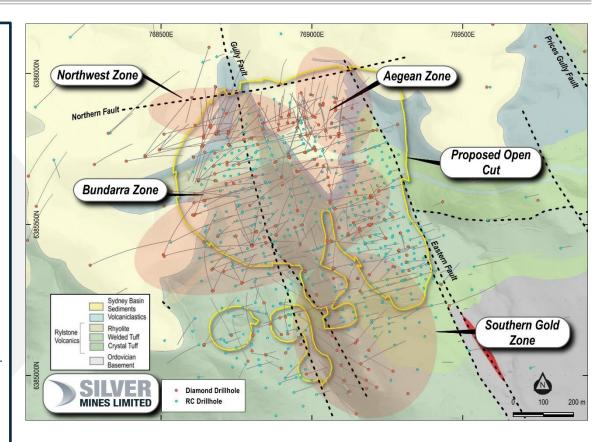




Bowdens Silver Project: Extensions

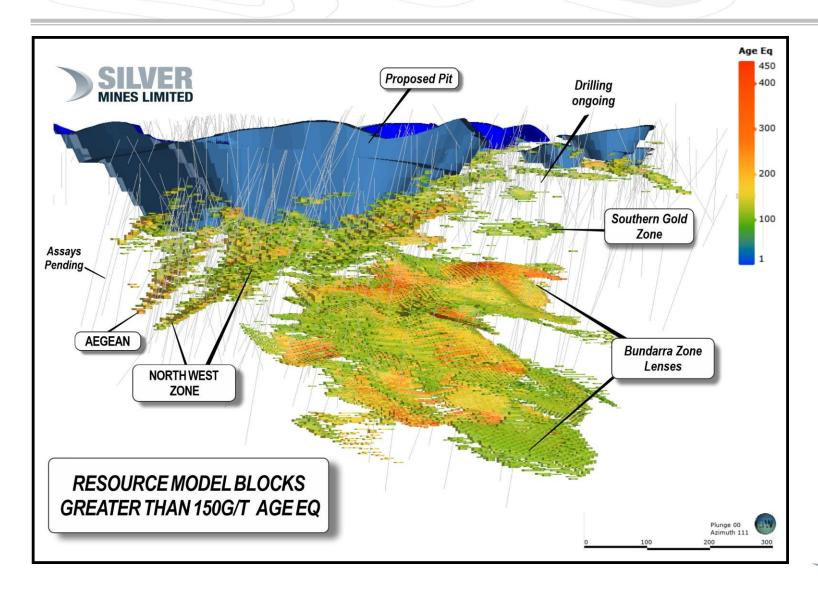
- ✓ Northwest Zone, Aegean and Bundarra Zones contains high-grade silver directly under the planned open-cut pit.
- ✓ Drilling demonstrates that the Northwest and Aegean Zones are likely to be connected.
- ✓ Bundarra Zone with greater base metal (zinc & lead) plus gold.
- ✓ Each of the three discoveries open in several directions.
- ✓ Greater gold tenor as drilling moves south and east of open-cut area.
- ✓ Potential open-pit expansion and potential underground development.
- ✓ Total Mineral Resource now 396 Moz AgE¹.
- ✓ Mineral Resource in Southern Gold Zone contains 190,000 ounces gold¹.
- ✓ Seismic and soil geochemical program is being expanded.

1. Refer to Appendix 2.



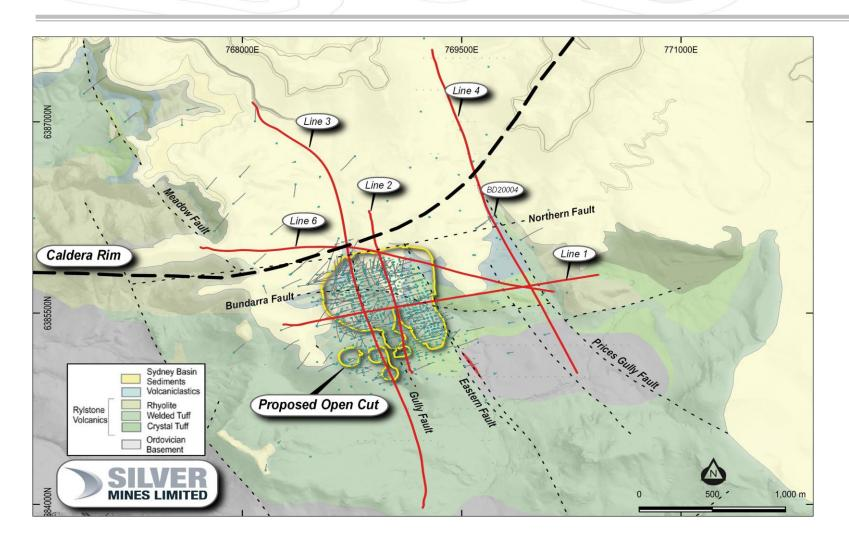


Bowdens Silver Project: Extensions





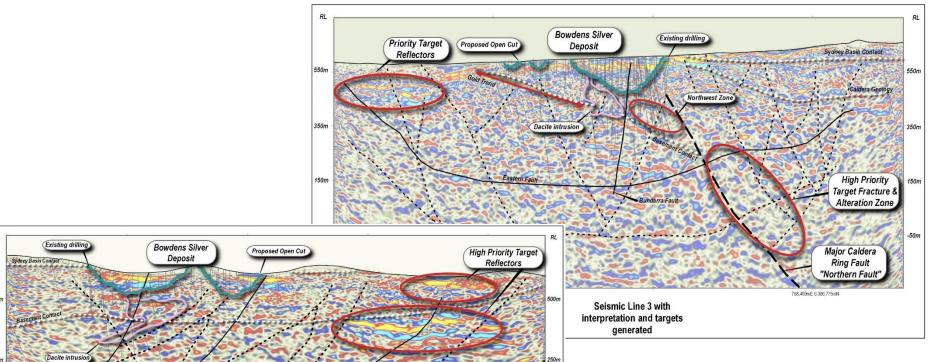
Bowdens Silver Project: Seismic Program





Bowdens Silver Project: Seismic Program

Seismic Line 1 with interpretation and targets generated

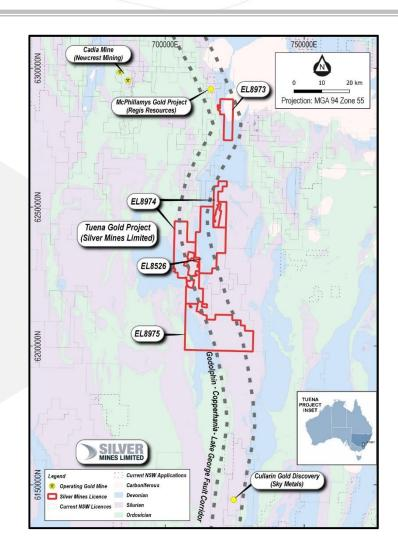


Seismic program is planned to be significantly expanded.



Tuena Gold Project

- Located south of Blayney in New South Wales.
- Historic goldfield with minimal exploration work in the modern era.
- Clear geological analogies to the McPhillamys Gold Project (2.0 Moz gold).
- Mineral system and old gold workings extend over at least 6 kilometres of strike.
- Reconnaissance mapping is identifying previously unrecorded historic workings and shear zones with substantial width.
- Airborne magnetics and radiometrics survey completed.
- Tenement position expanded with 747 km² of exploration licenses, all granted, all 100%.
- Results from the 4,000m initial drilling program included:
 - 4.0m @ 6.88 g/t gold from 98m in TRC20010.



Bowdens Silver Project: Key Conclusions

The largest silver development project in Australia with a current JORC-compliant Resource base of 396 Moz AgE.

State Government mine development approvals received in April 2023



Bowdens well-advanced, with development expected in second half 2024 – Feasibility Study completed with optimisation program to be complete early 2024.



Low initial capital requirement of A\$246m / US\$185m to develop a 2Mtpa project, producing an average of 6Moz Ag per annum over the first 3 years of production at an average cash cost of US\$9.15/oz, underpinning strong EBITDA and cash flow.



Considerable exploration potential with extensive drilling continuing. Confirmed significant high-grade extensions to mineralisation close to mine. Southern Gold Zone discovered immediately adjoining the planned open-pit.



Assets located in a **low sovereign risk jurisdiction** for mining development with **ready access to existing infrastructure.**



Single open-cut mine with uncomplicated mining, a low strip ratio and metallurgy with an initial mine life of 17 years.

Potential expansion with open pit and underground operations.







Appendix 1 – Bowdens Silver Ore Reserve

(as at May 2018)

	Tonnes (Mt)	Silver Eq. (g/t)	Silver (g/t)	Zinc (%)	Lead (%)	Silver Eq. Million Ounces	Silver Million Ounces	Zinc Kilo- tonnes	Lead Kilo- tonnes
Proved	28.6	102.2	69.75	0.44	0.32	93.85	64.05	125.11	91.43
Probable	1.3	84.4	53.15	0.43	0.29	3.60	2.27	5.74	3.91
Total	29.9	101.4	69.01	0.44	0.32	97.45	66.32	130.84	95.33

The Bowdens Reserve has been compiled by AMC Consultants Pty Ltd and is based on the September 2017 Mineral Resource Estimate generated for Silver Mines by H & S Consultants Pty Ltd (see ASX announcement 19 September 2017). For full disclosures refer to the Silver Mines Limited announcement of 30 May 2018.

- 1. Calculations have been rounded to the nearest 100,000 t, 0.1 g/t silver and 0.01% zinc and lead grades respectively. The Ore Reserve is reported by economic cut-off grade with appropriate consideration of modifying factors including costs, geotechnical considerations, mining and process recoveries and metal pricing.
- 2. Bowdens' silver equivalent: Ag Eq (g/t) = Ag (g/t) + 33.48*Pb (%) + 49.61*Zn (%) calculated from prices of US\$20/oz silver, US\$1.50/lb zinc, US\$1.00/lb lead and metallurgical recoveries of 85% silver, 82% zinc and 83% lead estimated from test work commissioned by Silver Mines Limited.



Appendix 2 – Bowdens Silver Mineral Resource

(as at March 2023)

30 g/t Ag Eq Cut	Tonnes (Mt)	Silver Eq. (g/t)	Silver (g/t)	Zinc (%)	Lead (%)	Gold (g/t)	Million Ounces Silver	Million Ounces Silver Eq.
Measured	107	68	40	0.36	0.25	0.03	137	235
Indicated	50	55	20	0.38	0.26	0.09	33	88
Measured & Indicated	157	64	33	0.36	0.25	0.05	169	323
Inferred	43	54	14	0.39	0.29	0.13	19	73
Total	200	62	40	0.37	0.26	0.07	189	396

The Bowdens Mineral Resource Estimate has been compiled by H&S Consultants Pty Ltd using Multiple Indicator Kriging and the reporting is compliant with the 2012 JORC Code and Guidelines. For full disclosures refer to the Silver Mines Limited announcement of 31st March 2023.

- Bowdens silver equivalent: Ag Eq (g/t) = Ag (g/t) + 33.48*Pb (%) + 49.61*Zn (%) + 80*Au (g/t) calculated from prices of US\$20/oz silver, US\$1.50/lb zinc, US\$1.00/lb lead, US\$1600/oz gold and metallurgical recoveries of 85% silver, 82% zinc and 83% lead, 85% gold estimated from test work commissioned by Silver Mines Limited.
- 2. Bowdens Silver Mineral Resource Estimate reported to a 30g/t Ag Eq cut off extends from surface and is trimmed to above 300 metres RL, approximately 320 metres below surface, representing a potential target volume for future open-pit mining and expansion.
- 3. In the Company's opinion, the silver, zinc, gold and lead included in the metal equivalent calculations have a reasonable potential to be recovered and sold.
- 4. Stated Mineral Resources are partially inclusive of areas of the total Underground Mineral Resource Estimate at 150 g/t Silver Equivalent (Ag Eq) Cut-off Grade above 300mRL.
 See ASX announcement dated 5th September 2022.
- 5. Variability of summation may occur due to rounding.



Competent Persons Statements

Ore Reserve

The information in this report that relates to Ore Reserves within the Bowdens Silver Project is based on information compiled or reviewed by Mr Adrian Jones of AMC Consultants Pty Ltd who is a consultant to the Company. Mr Jones is a member of the Member of the Australasian Institute of Mining and Metallurgy and has sufficient experience that is relevant to the style of mineralisation and type of deposit under consideration, and to the activity being undertaken, to qualify as a Competent Person as defined in the 2012 edition of the 'Australasian Code for Reporting of Exploration Results, Mineral Resources and Ore Reserves' (JORC code). Mr Jones consents to the inclusion in this report of the matters based on the information in the form and context in which it appears. Mr Jones visited the Bowdens mine site during April 2017 to review the operations, consider the conditions of the site, and assess the data collection methods and techniques used by site personnel.

The Ore Reserve has been prepared by Mr Adrian Jones, AMC Consultants Pty Ltd, after peer review of the mining section of the Feasibility Study. Other experts relied upon include H & S Consultants Pty Ltd, GR Engineering Services Limited, ATC Williams Pty Limited. and Jacobs Australia Pty Limited, for Mineral Resources, Metallurgy & Process Design and Tailing Storage Facility design. Work on environmental, marketing and logistics and the financial modelling were undertaken by other consultants on behalf of the Company and certified by representatives of Silver Mines.

Mineral Resources

The information in this report that relates to Mineral Resources is based on work compiled by Mr Arnold van der Heyden who is a Director of H & S Consultants Pty Ltd. Mr van der Heyden is a Member and Chartered Professional (Geology) of the Australian Institute of Mining and Metallurgy and has sufficient experience that is relevant to the style of mineralisation and type of deposit under consideration, and to the activity being undertaken, to qualify as a Competent Person as defined in the 2012 edition of the 'Australasian Code for Reporting of Exploration Results, Mineral Resources and Ore Reserves' (JORC code). Mr van der Heyden consents to the inclusion in this report of the matters based on the information in the form and context in which it appears.

Exploration and Drill Results

The information in this report that relates to mineral exploration drill results from the Bowdens Silver Project and Tuena Gold Project is based on information compiled or reviewed by Dr Darren Holden who is an advisor to the company. Dr Holden is a Fellow of the Australasian Institute of Mining and Metallurgy and has sufficient experience that is relevant to the style of mineralisation and type of deposit under consideration, and to the activity being undertaken, to qualify as a Competent Person as defined in the 2012 edition of the 'Australasian Code for Reporting of Exploration Results, Mineral Resources and Ore Reserves' (JORC code). Dr Holden consents to the inclusion in this report of the matters based on the information in the form and context in which it appears.

